



CONCEPT



UP-40 Crossover is a modern reinterpretation of classic boats designed with simplicity and elegance for a precise function.

The unusual arrangement of the decks, with the wheelhouse area and foredeck set at a height midway between the main and upper decks, minimizes the difference in height and creates continuity across the entire upper section of the boat, turning it into a huge terrace on the water.


This solution offers over 200 square meters of uninterrupted deck space.




UP-40 CONCEPT

UTILITY PLATFORMS

"Utility Platform" is the first pre-compartmented modular platform for the construction of steel superyachts.




SLOT AVAILABLE: 2026





YACHT DESIGNER FULVIO DE SIMONI

Fulvio de Simoni initiated his career in the 1970s. Known for his multifaceted, innovative, and non-conformist design approach, he collaborated with shipyards globally and contributed to the construction of over three thousand boats, earning numerous awards.

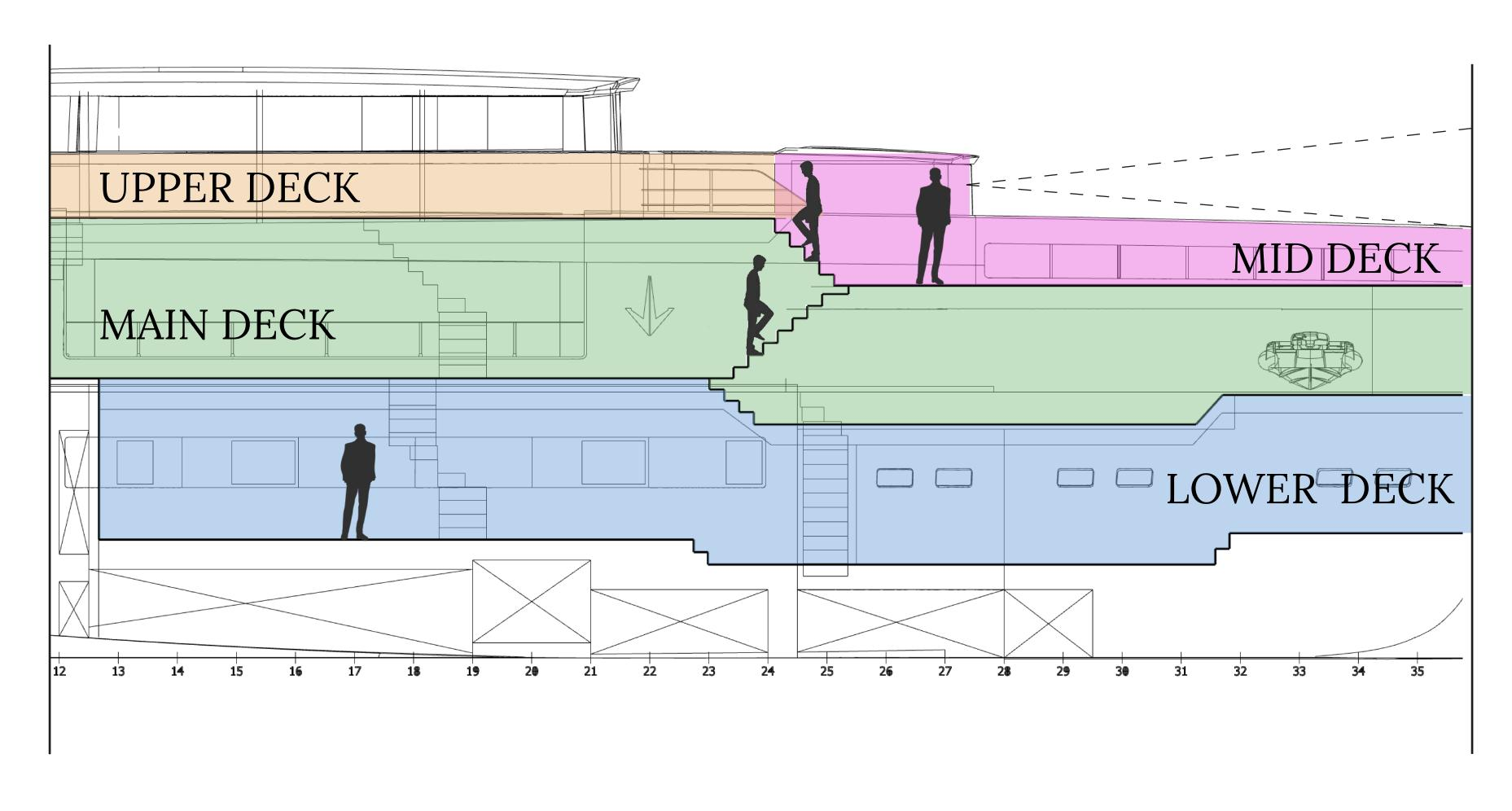


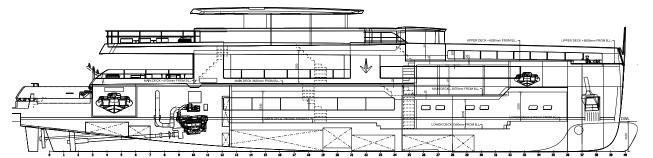
The hull, hull lines, and appendages underwent static and dynamic testing at the MARIN Maritime Research Institute in the Netherlands.



UP-40 CROSSOVER POOL AREA STRENGHTS OPEN CINEMA AREA 4m2 BEACH PLATFORM N. 1880 WHEELHOUSE 19m2

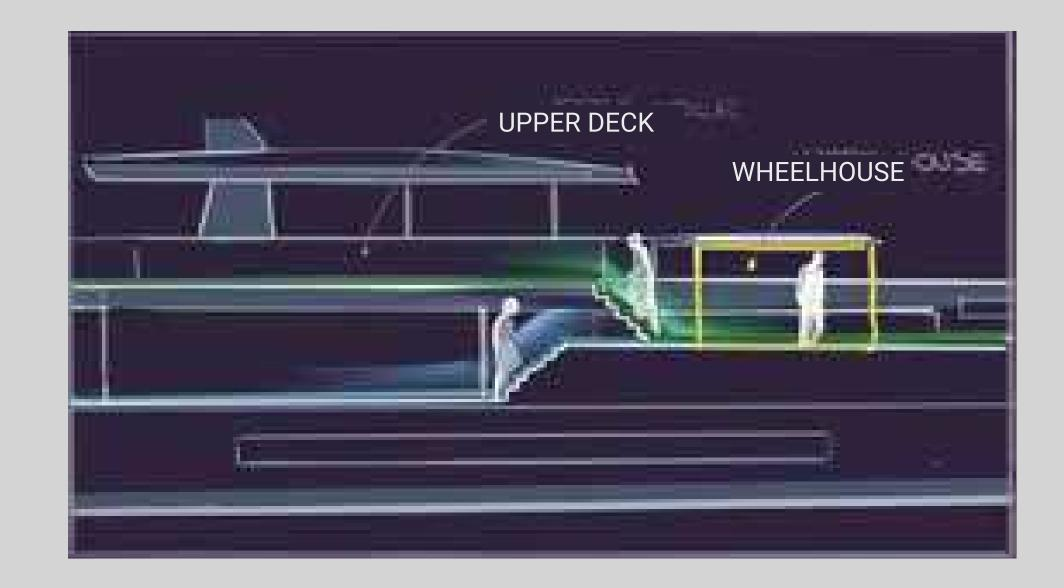
DECKS VOLUMES



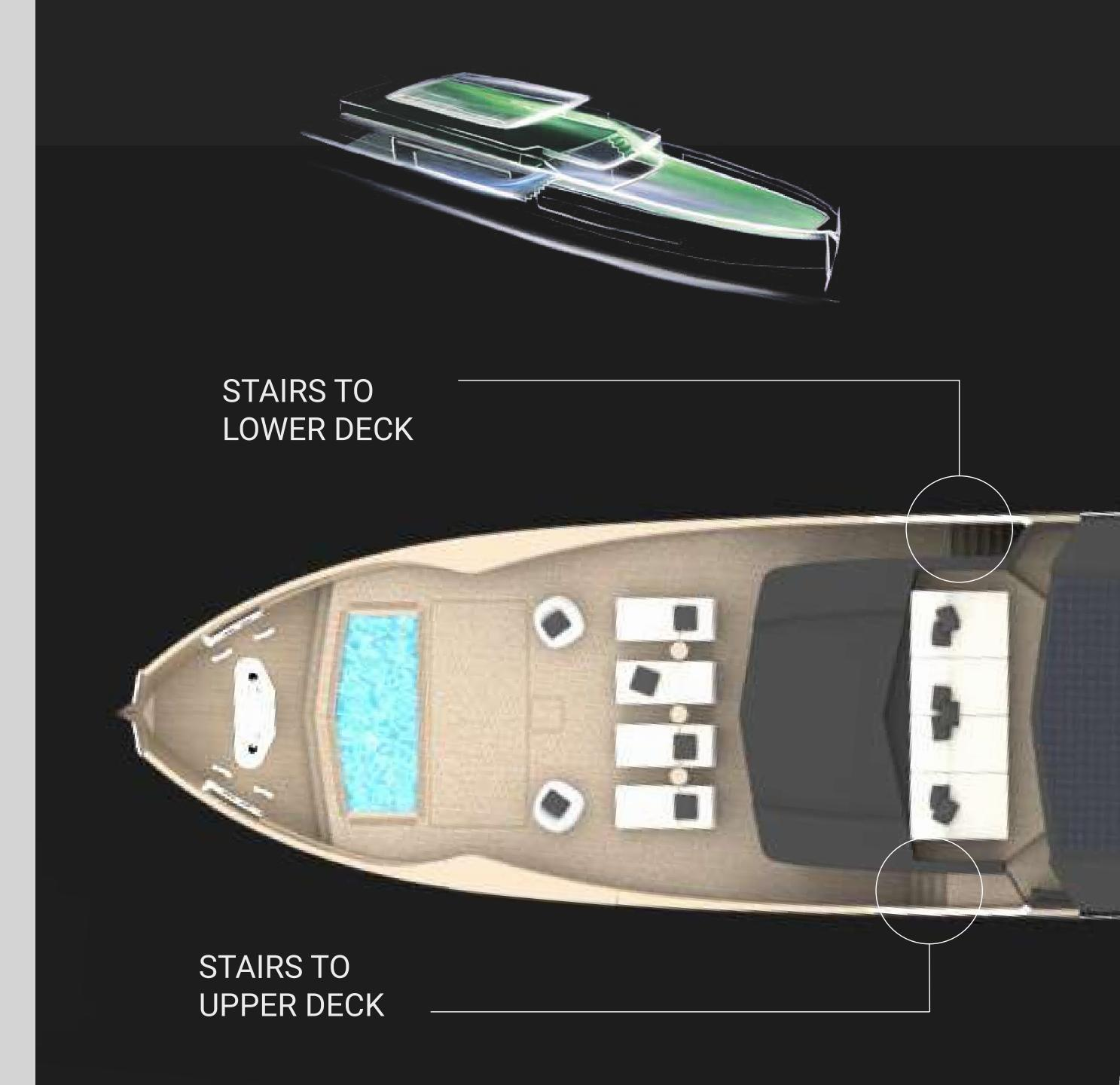


DECKS CONNECTION

From the Main Deck it is possible to reach the Forward Deck along the starboard side of the boat. Conversely, the Forward Deck is directly connected with the Upper Deck or private access to the Owner's area.



2 LINEAR DECKS CONNECTED BY A MID-DECK WHEELHOUSE



POOL AREA

The pool in the bow area, creating a fullfledged solarium is pleasantly airy at anchor and during cruising




BEACH CLUB

Gymnasium and Jet Ski



UPPER DECK

150m2 of upper-deck whit the maximum of luxurycomfort



OPEN CINEMA AREA



COMMON AREAS

3 different areas dedicated to lunch/dinner



OWNER'S SUITE



TECHNICAL SPECIFICATION


MATERIALS

Hull:	Steel
Superstructure:	Aluminium
DIMENSIONS	
Length over all (LOA):	43.0 m
Maximum beam:	8.5 m
Depth, amidship:	4.4 m
Draught, full load under the keel:	2.2 m
GROSS TONNAGE:	<500 GT

CAPACITIES

Fuel:	48.000 Its
FreshWater:	9.000 lts
Black Water:	5.800 lts
Bilge:	2.200 Its
Pool:	3.500 Its
PERFORMANCE	
Cruising speed:	16 kts
Max Speed:	16.0 kts
Range @10 kts:	4.000 nm
ENGINES std PROPULSION:	2xMAN 1029 kW
ACCOMMODATION	
Passengers:	12p - 6 Cabins
Crew:	7+1p - 5 Cabins

UP-40 CROSSOVER GENERAL ARRANGEMENT







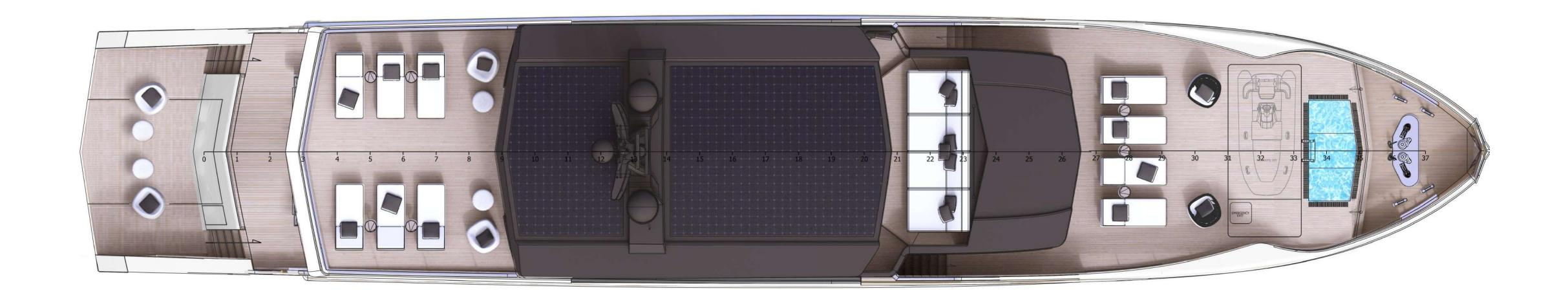
UPPER DECK



IAIN DECK



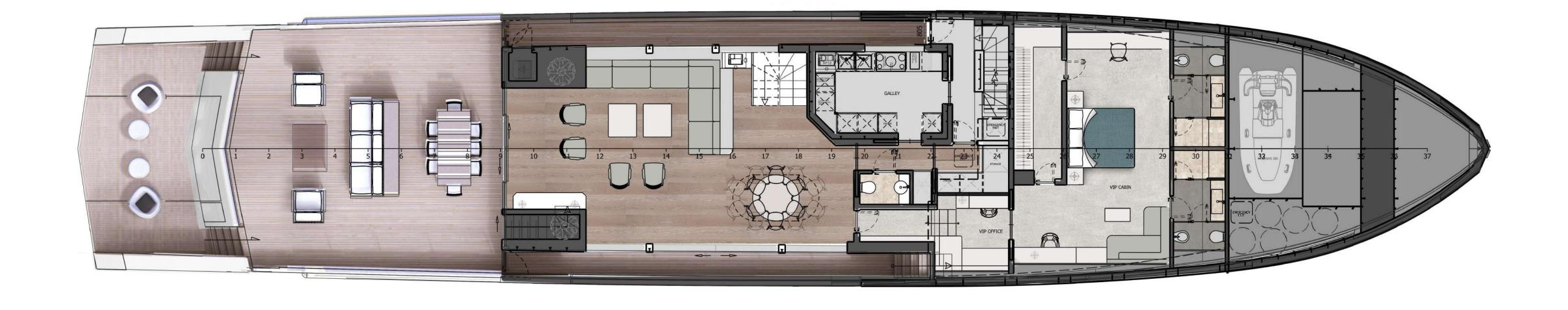
SUN DECK | BRIDGE DECK



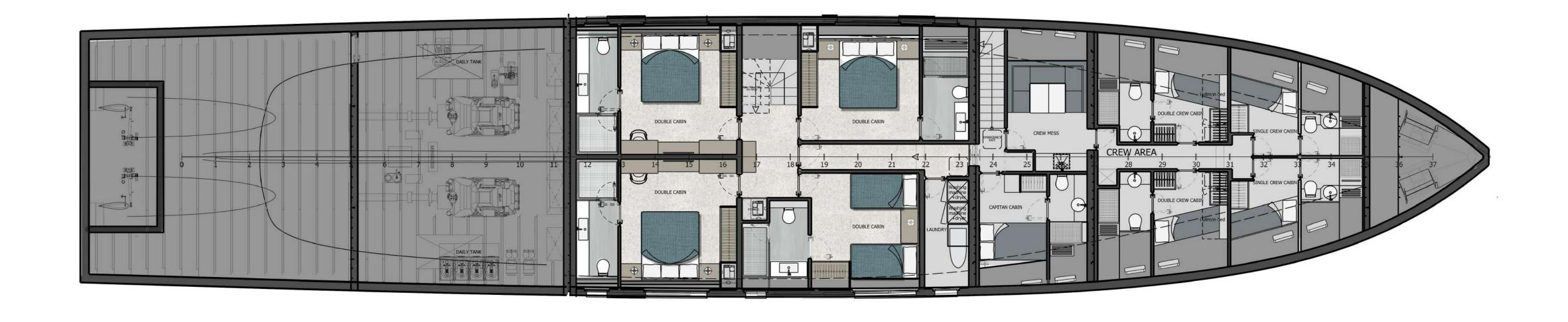
UPPER DECK



MAIN DECK



LOWER DECK













ANTONINI NAVI S.R.L.
Sede legale e stabilimento:
Località Pertusola - Frazione Muggiano - 19032 Lerici (LA SPEZIA) - ITALY
Ph +39 0187 1771300
info@antonininavi.com
www.antonininavi.com - www.gruppoantonini.it